

Mobile Source Certification and Compliance Fees Invoicing and Payment Process

Aftermarket Parts
Question and Answer Session
March 22, 2022

Agenda

- Background
- How to Pay Fees
 - FI\$Cal account
 - Invoicing overview
 - Payment process/application submittal
- After Payment Processes
 - Underpayment




Mobile Source Certification Fee Regulation

- Legislative Authority: Senate Bill 854 (2018) and Senate Bill 85 (2019)
- Regulation Adopted April 2021, approved by OAL on 1/18/2022.
 - ✓ Fees at the time of application
 - √ 35 regulatory categories organized into six groups
 - √ ww2.arb.ca.gov/rulemaking/2021/mobilesourcefee2021
- Effective Date April 1, 2022



Timeline for Implementation

- March 8th: Overview Workshop
- Week of March 14th: Focused Tutorials by Certification Group
- Week of March 21st: Focused Q/A Sessions
- March 21st: Begin accepting manufacturer draft invoices
- April 1st: Payment required to process applications received/completed April 1 or later



How do I pay my fee?



MS Fee Invoicing and Payment Process

Step 1: Set up FI\$Cal Account

Step 2: Generate Invoice

Step 3: Complete Payment Process

Step 4: Submit Payment Documents with Application



Mobile Source Certification and Compliance Fees

Step 1: FI\$Cal Accounts



Who has Existing FI\$Cal Accounts?

- Accounts have been set up for active manufacturers who have certified in the last few years and are subject to the new fees
- Contact <u>trina.pendon@arb.ca.gov</u> for existing account



How to Get a FI\$Cal Account? New Fee Payers

- E-mail Fees@arb.ca.gov subject line state: "MS Fee New FI\$Cal Account Request"
- Include in body of e-mail:
 - ✓ Manufacturer's complete name (the name of the company paying the fee)
 - ✓ Mailing address, including country
 - ✓ Contact name, title, phone number and e-mail (This contact is for payment issues only)
 - √ Group
 - ✓ Letter of Authorization (consultant)
- Check internally with the FI\$Cal contact (POC for payment) before sending e-mail



Questions?



Mobile Source Certification and Compliance Fees

Step 2: Invoicing Process



Invoicing Process

- Go to website: <u>ww2.arb.ca.gov/mobile-source-certification-and-compliance-fee-regulation-meetings-workshop</u>
- Choose the correct draft invoice
- Complete the draft invoice (review tutorials for more details)
- Send completed draft invoice attached to e-mail to <u>MSCertFees@arb.ca.gov</u>
- E-mail Title: "MSF New Invoice Request (AMP)"
- In 1-2 business days, CARB staff will return your e-mail with a pdf of the "Final" invoice that will have an invoice number, date, and payment instructions.



Choose the Correct Form



Select the Aftermarket Draft Invoice Form

Mobile Source Certification and Compliance Fee Regulation: Meetings & Workshops

CONTACT

Email helpline@arb.ca.gov

Phone (800) 242-4450

The Mobile Source Certification and Compliance Fee regulatory effort was initiated in response to new regulatory authority. SB 854 (2018) allowed CARB to adopt a schedule of fees to cover all or a portion of the State Board's reasonable costs. AB 85 (2019) authorized CARB to adopt a schedule of fees to recover reasonable costs from on-road vehicles and engines, removing the fee cap in HS Code 43019 for existing on-road vehicle and engine fees. The Mobile Source Certification Fee Regulation was approved by the Board in April 2021 and will be implemented beginning April 1, 2022. The regulatory support documents for the Mobile Source Certification and Compliance Fee regulation are available on the Rulemaking Activity web page. This page summarizes the regulatory activity, outreach, and other activities for the implementation of the Mobile Source Certification and Compliance Fees. For past regulatory activity go here.

Step 4 - Submitting Your Application

Submit a copy of your <u>Final</u> invoice with your applicable application/s according to your current certification procedure. This document will be used to verify your payment for each of your submitted applications. Once payment confirmation is complete, staff will start the review of your product application submittal.

Focused Grouped Category Tutorials:

On-Road LD On-Road HD/GHG Off-road Evaporative Aftermarket DECS-Locomotive DECS-Non-Locomotive At-Berth



On-Road Off-Road

Evaporative Aftermarket

DECS At-Berth





Creating Draft Invoice Form



Aftermarket Part Draft Invoice

1		1		ce Certification and Compliance Fee Pa			
2			Aftermarket Pa	ts Calendar Years 2022 and Subseque	nt Applications Only		
	Invoice N			Invoice Date:			
	Company I	Information (input by manufactu	irer)				
5		Company Name					
6		Street Address					
7		City, State, Zip					
8		Country					
9		Contact Name					
0		Contact Phone Number					
1		Contact E-mail					
2		FI\$Cal Account Number					
13							
14	Payment Row Number	Product Description	Calendar Year	Unique Application Identifier: File Name (ID listed in payment row must match the unique identifier given to the certification application)	Category Type (drop down)	Fee Type (drop down)	Amount
5	1	Froduct Description	Calcildai Teal	application)	Category Type (drop down)	Tee Type (drop down)	Amount
16	2		_				
7	3		_				
8	4						
9	5		_				
0	6		_				
1	7		_				
2	8		+				
3	9		_				
4	10		+				
5	11						
6	12						
7	13						
8	14						
9	15						
0	16		_				
1	17		_				
2	18		_				
3	19		_				
4	20		_				
5							
6						Total Due	\$0
7							
8	I,	X		, attest that any information provided is true,	accurate, and complete.		
9 .0		Responsible Party Signature I	Here				





Company Information

Mobile Source Certification and Compliance Fee Payment Form								
For Afterm	arket Parts Calendar Years 2022 and Subsequent Applications Only							
Invoice Number: For CARB's Use Only	Invoice Date: For CARB's Use Only							
Company Information (input by manufacturer)								
Company Name								
Street Address	Use the company name, company address,							
City, State, Zip								
Country	and contact name and information associated							
Contact Name								
Contact Phone Number	with the application(s)							
Contact E-mail								
FI\$Cal Account Number								



Company Information

	Mobile Source Certification and Compliance Fee Payment Form						
	For Aftermarket Parts Calendar Years 2022 and Subsequent Applications Only						
Invoice Number: For CARB's Use Only							
Company Information (input by manufacturer)							
Company Name	Lies the ElCal associat number supplied						
Street Address	Use the FI\$Cal account number supplied						
City, State, Zip	to you by CARB. The parent company						
Country	· · · · · · · · · · · · · · · · · · ·						
Contact Name	name, address, and payment contact may						
Contact Phone Number							
Contact E-mail	be different in the FI\$Cal account than in						
FI\$Cal Account Number	the application contact.						



Application Information

Multiple applications within the Aftermarket Parts Exemption Group can be on one form.

Payment Row			Unique Application Identifier: File Name (ID listed in payment row must match the unique			
Number	Product Description	Calendar Year	identifier given to the certification application)	Category Type (drop down)	Fee Type (drop down)	Amount
1		Each rov	w represents ONE "AMP	Exemption Group" a	pplication	
2					-	
3						
4						
5						
6						
7						
8						
9						
10						

Note: For Aftermarket Catalytic Converters, each row equates to the vehicle application list submitted to CARB identifying the intended vehicle coverage for the catalytic converter, according to section (e) of "California Evaluation Procedures for New Aftermarket Catalytic Converters."



Application Information Product Description or Calendar Year

Payment Row		Unique Application Identifier: File Name (ID listed in payment row must match the unique			
Number Product Description	Calendar Year	identifier given to the certification application)	Category Type (drop down)	Fee Type (drop down)	Amount
PTU Intercooler Kit 2012-2020 Honda Accord/Civic NA Gas PC					
1 Category V	2022				
2					
3					

Product Description:

Use a brief description that is associated with each application that you will be submitting to AMP.

- Suggested items to include: [Device Name] [Vehicle Model Year Coverage] [Make and Model(s)] [Engine Aspiration] [Fuel Type] [Weight Class] [Category Information]
 - ✓ Visit https://ww2.arb.ca.gov/manufacturers-aftermarket-parts for details about category information.

Calendar Year:

Provide the year in which the application is submitted (2022).



Application Information Unique Application Identifier

Payment Row Number	Product Description	Unique Application Identifier: File Name (ID listed in payment row must match the unique identifier given to the certification application)	Category Type (drop down)	Fee Type (drop down)	Amount
1	·	W_XXX_Y_ZZ		, , , , , ,	
2					
3					

Unique Application Identifier:

Generate your identifier using identical formatting.

- $W \equiv EO$ code to determine the type of EO series (B, C, D, or K)
- XXX ≡ three-digit manufacturer code according to existing EOs
 - √ Three-letter abbreviation of company name for new manufacturers
- $Y \equiv \text{calendar year submitted } (N = 2022)$
- $ZZ \equiv n$ if this is the nth [W]-series application you're submitting in calendar year Y
 - ✓ Two-digit number
 - ✓ Restarts to 01 when Y changes



Application Information Unique Application Identifier

Payment Row Number	Product Description	Unique Application Identifier: File Name (ID listed in payment row must match the unique identifier given to the certification application)	Category Type (drop down)	Fee Type (drop down)	Amount
1		D_310_N_24			
2					
3					

Unique Application Identifier:

E.g., for a manufacturer with existing EOs submitting their first invoice,

- D_310_N_24
 - ✓ D ≡ EO code for D-series
 - √ 310

 ≡ three-digit manufacturer code for D-Series EOs
 - ✓ N = 2022
 - ✓ $24 \equiv 24^{th}$ overall D-series application submitted to AMP staff since January 1, 2022



Application Information Unique Application Identifier

Payment Row Number	Product Description	Unique Application Identifier: File Name (ID listed in payment row must match the unique identifier given to the certification application)	Category Type (drop down)	Fee Type (drop down)	Amount
1		K_PTU_N_01			
2					
3					

Unique Application Identifier:

E.g., for a new manufacturer named Performance Technologies Unlimited submitting their first invoice,

- K_PTU_N_01
 - √ K = EO code for K-series
 - ✓ PTU = three-letter abbreviation of company name
 - $\sqrt{N} = 2022$
 - \checkmark 01 = first application the new manufacturer is submitting



Application Information Category Type

Payment Row Number	Product Description	Calendar Year	Unique Application Identifier: File Name (ID listed in payment row must match the unique identifier given to the certification application)		Fee Type (drop down)	Amount
1					*	
2				Aftermarket catalytic converter	^	
3				Aftermarket diesel particulate filter Aftermarket fuel tank		
4				Aftermarket part – general		
5				Alternative fuel retrofit system Alternative fuel retrofit system extension		
6				Experimental permit		
7				Motorcycle critical emission control part	V	
8						

Drop Down menu:

Over the next few slides, we will cover each of these eight Category Types. The definitions of each Category Type and Fee Type can be found in Title 13 section 2901 and section 2909.



Aftermarket Part Exemption Group - Category Types

Aftermarket catalytic	Alternative fuel retrofit system
converter	
Aftermarket diesel	Alternative fuel retrofit system
particulate filter	extension
Aftermarket fuel tank	Experimental permit
Aftermarket part – general	Motorcycle critical emission
	control part



Questions?



Application Information

Payment Row Number	Product Description	Calendar Year	Unique Application Identifier: File Name (ID listed in payment row must match the unique identifier given to the certification application)		Fee Type (drop down)	Amount
1				Aftermarket catalytic converter		*
2				Base		
3					Small Business Aftermarket catalytic converter reduced cost application	
4						\top

Fee Type (Drop Down menu):

Delays in processing your application will occur if your application does not qualify for the Fee Type.



Aftermarket Catalytic Converter Category and Fee Types

- Subject to the requirements in Title 13, Division 3,
 Chapter 4, Article 2 or Title 13, Division 3, Chapter 9,
 Article 7
- 3 Fee Types
 - √ Base
 - ✓ Small Business
 - ✓ Aftermarket Catalytic Converter Reduced Cost Application



Fee Type Base

- Applicable to all applicants that:
 - Are seeking certification or evaluation, and
 - Do not qualify for a reduced cost certification fee, including:
 - ✓ Small Business.
 - ✓ Category I or Category VIII.
 - ✓ Zero-Emission.
 - √ Carry-Over.
 - ✓ Aftermarket Catalytic Converter Reduced Cost Application.



Fee Type Small Business

- Defined in California Government Code section 11346.3, subdivision (b)(4)(B) with the following additional conditions:
- A business entity is independently owned and operated if:
 - ✓ Ownership interests, management and operation are not subject to control, restriction, modification or limitation by an outside source, individual, or another business entity.



Fee Type Small Business

- An applicant business is not independently owned and operated if evidence exists of either of the following:
 - ✓ An outside person or business concern owns or controls, or has the power to control, fifty percent (50%) or more of the voting stock, or
 - ✓ One or more business owners, general partners, directors, officers or members of an outside business concern controls or has the power to control or influence the day-to-day operations of the applicant business, board of directors, and/or owner(s).



How do I know I am a small business?

- Your company is a small business if it:
 - ✓ Is independently owned and operated.
 - ✓ Is not dominant in its field of operation.
 - ✓ Has fewer than 100 employees.



Fee Type Aftermarket Catalytic Converter Reduced Cost Application

- Identical to the previous model year range and emission category application that resulted in the issuance of a certification except for one or more of the following:
 - ✓ Newer model year
 - ✓ Test Group name
 - √ Model name
 - ✓ Part number
 - ✓ Marketing designation



Questions?



Application Information

Payment Row Number	(111000	Calendar Year	Unique Application Identifier: File Name (ID listed in payment row must match the unique identifier given to the certification application)		Fee Type (drop down)	Amount
1				Aftermarket diesel particulate filter		.
2				Base		
3				Small Business		
4						

Fee Type (Drop Down menu):

Delays in processing your application will occur if your application does not qualify for the Fee Type.



Aftermarket Diesel Particulate Filter Category and Fee Types

- Subject to the requirements in Title 13, Division 3,
 Chapter 4, Article 2
- 2 Fee Types
 - ✓ Base (slide 29)
 - ✓ Small Business (slides 30-32)



Application Information

Payment Row Number	Product Description	Calendar Year	Unique Application Identifier: File Name (ID listed in payment row must match the unique identifier given to the certification application)		Fee Type (drop down)	Amount
1				Aftermarket part – general		*
2				Base		
3				Small Business Category I or Ca	tegory VIII	
4						,

Fee Type (Drop Down menu):

Delays in processing your application will occur if your application does not qualify for the Fee Type.



Aftermarket Part – General Category and Fee Types

- Subject to the requirements in Title 13, Division 3, Chapter 4,
 Article 1; Title 13, Division 3, Chapter 4, Article 2; or Title 13,
 Division 3, Chapter 9, Article 7, other than an aftermarket catalytic
 converter, aftermarket diesel particulate filter, or an aftermarket
 fuel tank
- 3 Fee Types
 - ✓ Base (slide 29)
 - ✓ Small Business (slides 30-32)
 - ✓ Category I or Category VIII



Fee Type Category I or Category VIII

- "Category I" defined in section III, subsection (a)(1) and "Category VIII" defined in section III, subsection (a)(8) of Procedures For Exemption of Add-On and Modified Part(s) For On-Road Vehicles/Engines, incorporated by reference in Title 13, section 2222, subsection (e)
 - √ https://ww2.arb.ca.gov/sites/default/files/barcu/board/15day/ampts/proceduresfinal.pdf



How do I know my application is a Category I?

- The device has been previously issued an exemption EO, and
- It is only requesting one of the following actions:
 - ✓ Adding part number(s)
 - ✓ Changing device name(s)
 - ✓ Adding model-years for carryover vehicle(s) or engine(s)
 - ✓ Modifying or adding private label(s)
 - ✓ Extending coverage for subsidiaries
 - ✓ Consolidating previously issues exemption EOs



How do I know my application is a Category VIII?

 Includes an add-on or modified part that is described on the Category VIII list in section III, subsection (a)(8) of Procedures For Exemption of Add-On and Modified Part(s) For On-Road Vehicles/Engines



Questions?



Application Information

Payment Row Number	Product Description	Calendar Year	Unique Application Identifier: File Name (ID listed in payment row must match the unique identifier given to the certification application)	Category Type (drop Aftermarket fuel tank	o down)	Fee Type (drop down)	Amount
1				Altermarket luer tank	Race		<u> </u>
2					Small Business		
3					Category I		
4					The same of the sa		

Fee Type (Drop Down menu):

Delays in processing your application will occur if your application does not qualify for the Fee Type.



Aftermarket Fuel Tank Category and Fee Types

- Subject to the requirements in Title 13, Division 3,
 Chapter 4, Article 2 or Title 13, Division 3, Chapter 1,
 Article 3
- 3 Fee Types
 - ✓ Base (slide 29)
 - ✓ Small Business (slides 30-32)
 - ✓ Category I (slides 39-40)



Application Information

Payment Row Number	Product Description	Calendar Year	Unique Application Identifier: File Name (ID listed in payment row must match the unique identifier given to the certification application)		Fee Type (drop down)	Amount
1				Alternative fuel retrofit system		~
2				Base		
3				Small Business Zero-Emission		
4						

Fee Type (Drop Down menu):

Delays in processing your application will occur if your application does not qualify for the Fee Type.



Alternative Fuel Retrofit System Category and Fee Types

- Designed to convert a motor vehicle to use a fuel other than the original certification fuel, or to convert a motor vehicle for emission reduction credit, or to convert a hybrid electric vehicle to an off-vehicle charge capable hybrid electric vehicle; subject to the certification requirements in Title 13, Division 3, Chapter 1, Article 5 or Title 13, Division 3, Chapter 9, Article 7
- 3 Fee Types
 - ✓ Base (slide 29)
 - ✓ Small Business (slides 30-32)
 - ✓ Zero-Emission



Fee Type Zero-Emission

- Certifies a mobile source technology that inherently produces zero exhaust emissions of any criteria pollutant (or precursor pollutant) or greenhouse gas
 - ✓ Excluding emissions from air conditioning systems, under any possible operational modes or conditions



Application Information

Payment Row Number	Product Description	Calendar Year	Unique Application Identifier: File Name (ID listed in payment row must match the unique identifier given to the certification application)	(44)	Fee Type (drop down)	Amount
1	·			Alternative fuel retrofit system extension	Base	\$0
2						
3						
4						

 Applications that meet the alternative fuel retrofit system extension should be submitted to the applicable New Vehicle Certification section for processing.



Alternative Fuel Retrofit System Extension Category and Fee Type

- Comply with the requirements in Title 13, section 2030, subsection
 (c) or Title 13, section 2031, subsection (c)
- Applications that are only doing an alternative fuel retrofit system extension and are submitted within 30 days of the issuance of the new vehicle or engine certification will not require a certification fee payment
- If the 30-day period has lapsed, the Alternative Fuel Retrofit System Category Type application will have to be submitted to pay a fee.



Application Information

Payment Row Number	Product Description	Calendar Year	Unique Application Identifier: File Name (ID listed in payment row must match the unique identifier given to the certification application)	Category Type (drop down)	Fee Type (drop down)	Amount
1				Experimental permit		*
2				Base		
3						
4						

Fee Type (Drop Down menu):

Delays in processing your application will occur if your application does not qualify for the Fee Type.



Experimental Permit Category and Fee Type

- Applications for testing of experimental motor vehicle pollution control devices installed in used motor vehicles, or for the testing of experimental or prototype motor vehicles which appear to have very low emission characteristics, in accordance with California Health and Safety Code section 43014
- 1 Fee Type
 - ✓ Base (slide 29)



Application Information

Payment Row Number	Product Description	Calendar Year	Unique Application Identifier: File Name (ID listed in payment row must match the unique identifier given to the certification application)		Fee Type (drop down)	Amount
1				Motorcycle critical emission control part		~
2				Base		
3				Small Business Carry-Over		
4				VO 4		

Fee Type (Drop Down menu):

Delays in processing your application will occur if your application does not qualify for the Fee Type.



Motorcycle Critical Emission Control Part Category and Fee Types

- Applications for any "aftermarket critical emission control part" for use on highway motorcycles in California, defined in the "California Evaluation Procedures for Aftermarket Critical Emission Control Parts on Highway Motorcycles," incorporated by reference in Title 13, Division 3, Chapter 4, Article 2, Section 2222
- 3 Fee Types
 - ✓ Base (slide 29)
 - ✓ Small Business (slides 30-32)
 - ✓ Carry-Over

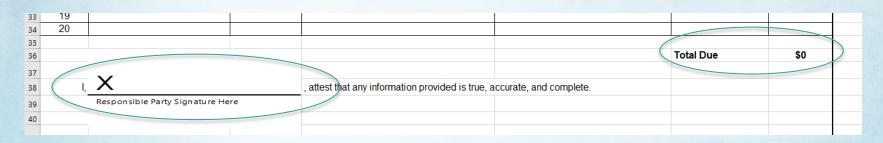


Fee Type Carry-Over

- Identical to the previous model year's application that resulted in the issuance of a certification except for one or more of the following:
 - ✓ Model year
 - ✓ Test Group, Engine family, Vehicle family, or Evaporative family names
 - ✓ Applicant contact information
 - ✓ Projected sales data
 - ✓ Portions that pertain to compliance with OBD requirements set forth in sections 1968.2 and 1971.1



Invoice Information



Total Due: If you have one or multiple applications on the form, your total to be paid is in the lower right-hand corner of the form on the same line as "Total Due". This is the amount to be paid at the time of payment associated with this invoice.

Attestation: Each invoice must be signed by the <u>responsible party</u> that all information provided is true, accurate, and complete. Double click at "X" and sign with mouse or add official signature block.



Questions?



Submit Draft Invoice to CARB

- Save draft invoice for your records
- E-mail draft invoice to: MSCertFees@arb.ca.gov
 - ✓ E-mail Title: "MSF New Invoice Request (AMP)"
 - ✓ E-mail each draft invoice in a SEPARATE e-mail
- In 1-2 business days, CARB staff will return your e-mail with a pdf of the "Final" invoice with the invoice number and date applied.
- DO NOT pay your fees until 5 business days after receipt of your <u>Final</u> invoice



Do not make payment (Step 3) until 5 business days after receipt of <u>Final</u> Invoice to allow for processing.

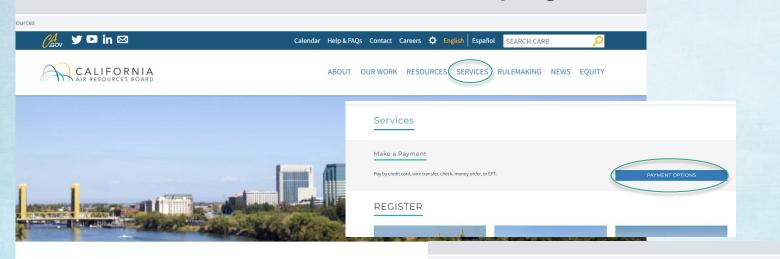


Mobile Source Certification and Compliance Fees

Step 3: Payment Process



Go to: ww2.arb.ca.gov/payments to make a payment





Resources, research, data & other tools

RESOURCE DIRECTORIES





Required for Payment

- Final Invoice Number
- Total Payment on <u>Final</u> Invoice
- Payment method: Credit card, Check, Wire Transfer



CARB Payment Options

Website: https://ww2.arb.ca.gov/payments

- Credit Card: First Data, the processing vendor, charges a convenience fee of 2.99% of the transaction amount. CARB does not receive revenue from this service fee. (3-4 days for payment to clear)
- Check, Money Order or Cashier Check (3-7 business days for payment to clear)
- Wire Transfer or Electronic Funds Transfer (EFT/ACH)
 (3-5 business days for payment to clear)

Include your invoice number on all payments and payment portal communications



After Payment

 When your payment is made, e-mail trina.pendon@arb.ca.gov with payment date and invoice number



Mobile Source Certification and Compliance Fees

Step 4: Submittal of Application(s) with Final Invoice



Step 4: Submittal of Application(s) with Final Invoice

- Submit the "<u>Final</u> invoice" with each application listed on the invoice by e-mailing <u>AMPES@arb.ca.gov</u> in SEPARATE e-mails; i.e., one application per e-mail with the <u>Final</u> invoice attached to each e-mail.
 - ✓ If Small Business Fee Type is paid, manufacturer is responsible for submitting supporting information along with application(s)
 - ✓ Title each subject line with your company name and the corresponding Unique Application Identifier you generated (slides 21-23).



Questions?



After Payment Processes



What happens if I select the wrong Fee Type?

- Initial Application Review: application does not match Fee Type selected
 - ✓ Application processing ceases until payment is corrected



Underpayment

- Invoice Modification Process
 - ✓ Corrected payment difference of paid and corrected Fee Type cost
 - √ Separate invoicing process



Webpage

ww2.arb.ca.gov/mobilesource-certification-andcompliance-fee-regulationmeetings-workshops

Mobile Source Certification and Compliance Fee Regulation: Meetings & Workshops

CONTACT

Email helpline@arb.ca.gov Phone (800) 242-4450 The Mobile Source Certification and Compliance Fee regulatory effort was initiated in response to new regulatory authority. SB 854 (2018) allowed CARB to adopt a schedule of fees to cover all or a portion of the State Board's reasonable costs. AB 85 (2019) authorized CARB to adopt a schedule of fees to recover reasonable costs from on-road vehicles and engines, removing the fee cap in HS Code 43019 for existing on-road vehicle and engine fees. The Mobile Source Certification Fee Regulation was approved by the Board in April 2021 and will be implemented beginning April 1, 2022. The regulatory support documents for the Mobile Source Certification and Compliance Fee regulation are available on the Rulemaking Activity web page. This page summarizes the regulatory activity, outreach, and other activities for the implementation of the Mobile Source Certification and Compliance Fees. Fee past regulatory activity by observe.

If you would like to participate in future meetings, or get future workgroup announcements, subscribe to the Mobile Source Certification and Compliance Fee Regulation Topic. For general questions on this regulation, interested parties may contact Kathleen Mead.

On April 1, 2022, new and modified mobile source certification and compliance fees (MS Fees) will be due upon submittal of the application for mobile source certification. Complete applications for MY 23 on-road and off-road engines/vehicles/equipment received prior to April 1, 2022, are not subject to the MS fees. Based on current practices, on-road and off-road applications will undergo initial staff review to verify they are complete. For those applications received by CARB before April 1, 2022 and deemed incomplete, MS fees will be required before further processing occurs. Determination of completeness should be done within 30 days of application submittal.

Mobile Source Fee Implementation Resources

How Do I Pay My Fees? MS Fee Payment Process for Manufacturers

Step 1-Obtain your FI\$Cal Account Number

Before filling out an invoice request, obtain a Financial Information System for California (FISCal) account number. For manufacturers who have paid certification fees to CARB after July 1, 2018, an account should have been created for you already in the FISCal system. In addition, CARB created accounts for the active off-road/aftermarket part/component manufacturers who are subject to the new MS Fee program. For those manufacturers that do not know their FISCAL account number, please check with your organization's internal points of contact (POC) who are responsible for payment to obtain FISCal account. To get more information about FISCal click here. To obtain your FISCal account, please follow the steps below.



Questions?

